

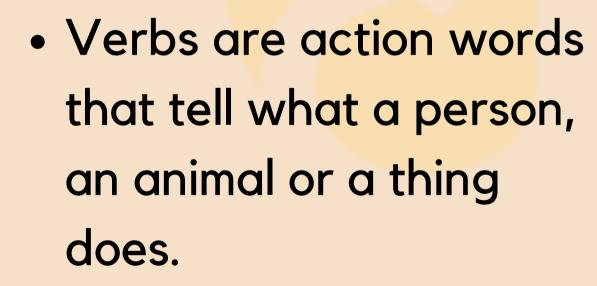


## ENG-1-SH

## 



# VERBS/ACTION WORDS



• They express an action.









#### **OBJECTIVES**



- Students understand the concept of action words in their day-to-day life.
- Students are able to add 'ing' to a word, to form an action word like dancing, singing.







### PRE-ASSESSMENT

 Children can be asked to do different actions, to understand their grasp of various action words in English like jump, sit, stand, run, etc.





### PRE-REQUISITES



- Pencil
- Eraser
- Dice
- Printout of Worksheets







- Whole class can be divided into two groups
- Group one can sing any of their favorite rhymes like "twinkle twinkle little star".
- Group two can show actions for the song standing in their place
- Group two can sing "wheels on the bus go round and round,
   Round and round,

All through the town".

 Group one can show action like turning, standing in their space itself.





- Divide the students into groups of three or pairs
- Students play the board game, follow instructions on the board.
- Teacher to provide dice and printout of the game
- According to the number, begin from the start. For example, if the number is 5, the students can count from the first picture near the start.
- The fifth picture is running. Children may be asked to show the action of running.
- Teacher to ensure everyone to gets a chance to play the game!





# **START**

#### **Actions Race Game**















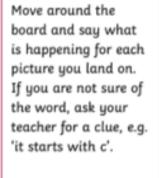












Instructions

































#### **Actions Race Game**

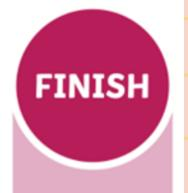










































Instructions

Move around the

picture you land on. If you are not sure of the word, ask your teacher for a clue, e.g. 'it starts with c'.

















- Give each student a record sheet. Template attached
- Instruct the students to walk around the school and around the school
- They are required to observe verbs in their surroundings and write it in their record sheet along with a drawing.
- Display these sheets in the classroom to share with others

Verb	Drawing
Reading	





#### **POST ASSESSMENT**













Check our website

for more: www.dheerya.org

Help us improve

**EDUkala** 

Share your experience



Scan to give Feedback









