

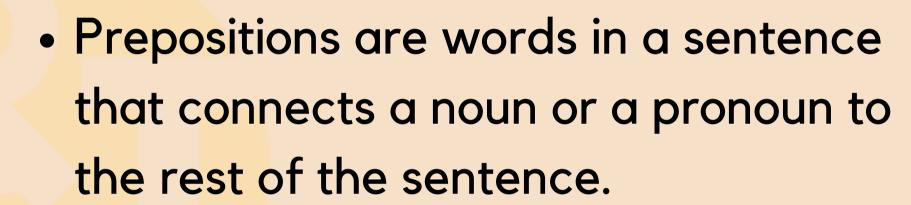


## ENG-1-SH

# 



#### **PREPOSITIONS**



- 1. Eg: dog is in the tub.
- 2. The cat is under the stool.





#### **OBJECTIVES**



- Children are able to understand the usage of prepositions like 'in', 'on', 'under', 'above' etc.
- Children start to make grammatically correct sentences in day to day conversations using prepositions







## PRE-ASSESSMENT

 Children can be asked to keep their bag on, under and above the table, to know their command over language.





## PRE-REQUISITES



- Stones
- Leaf
- Crayons
- Pencil





#### **Simon Says:**

- Teacher can tell students 'simon sit on the bench', "simon put the book inside the bag', 'simon put bag under the bench', 'simon hold book above the head', 'simon hold pencil between hand" etc. students can perform the actions.
- Now from 1, they can learn to say "i am sitting on the bench"
- 1. "the bag is <u>under</u> the bench"
- 2. "The books are <u>in</u> the bag"



 Children can be taken to the park. They can stand behind each other holding to make a train. Let each of them learn to say for eg, amay is standing behind me. Now they can run and complete a circle singing,

Koo..koo..koo...Koo...Train

Running fast in a round..

Kooo... kooo.. Train.

Children can be asked to pick two stones and a leaf.

They can keep the leaf between stones like a sandwich. They can learn to say, 'a leaf is between the stones'

Children can be encouraged to make similar patterns according to their creativity.







• Students can be asked to look at the sun from the park They can say "sun is above our head.

Ask them to look at their shadow beneath from the park
Eg: shadow is below our leg.



#### **Listening Activity:**

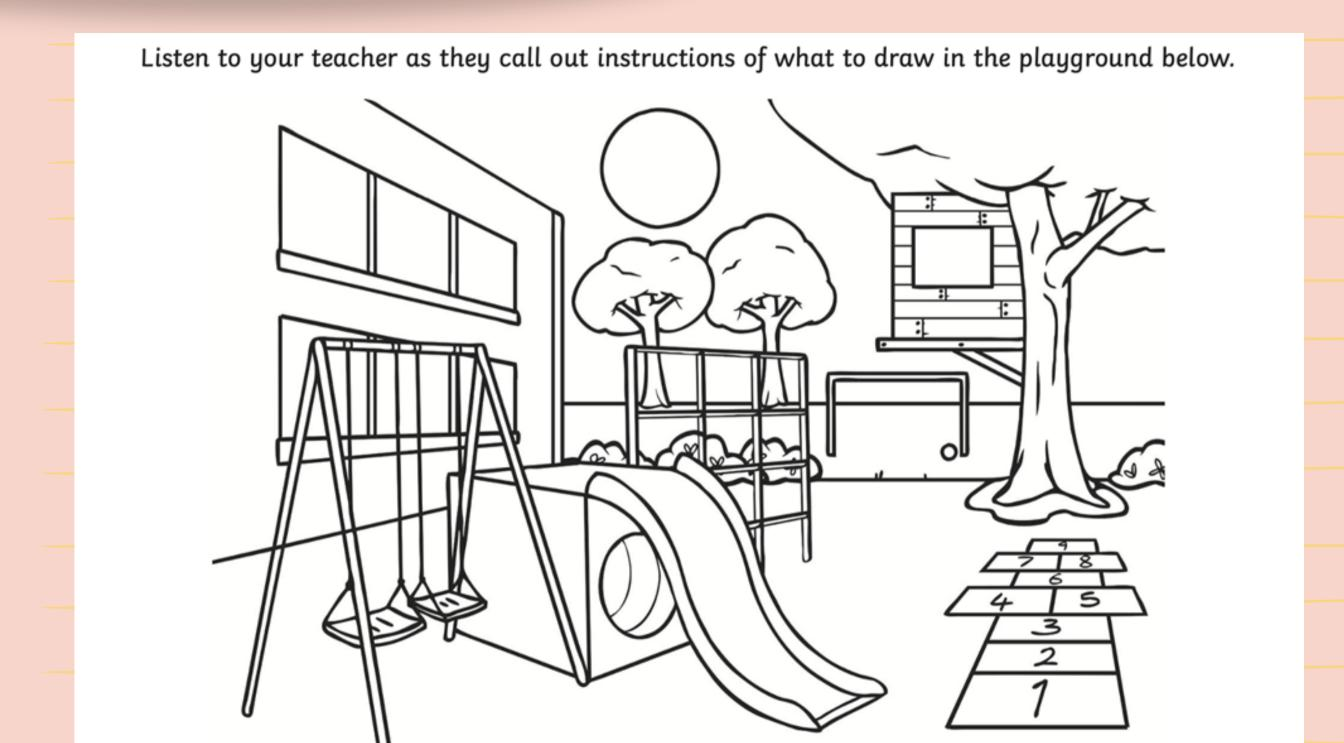
- Teacher provides each student with a picture of a playground and gives following instructions:
- 1. Draw a young girl on the slide.
- 2. Draw a boy in the tunnel
- 3. Draw a ball under one of the swings.
- 4. Draw a teacher standing beside the climbing frame
- 5. Draw a young girl in front of the tree house
- 6. Draw a rabbit behind the flower bushes



- 7. Draw a ball between the two goal posts
- 8. Draw a young boy inside the tree house
- 9. Draw a nest on one of the branches of the tree and draw a bird outside the nest
- 10. Draw a teacher next to the tree that has the tree house in it.
  - Now we'll listen one more time to the instructions and colour in the picture













#### **POST ASSESSMENT**

#### Preposition

Read the sentences and circle the correct preposition.



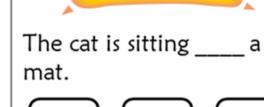
They are sitting \_\_\_\_ the chairs.

















How much water is \_\_\_\_ the bottle?







We are going \_\_\_\_ the park.







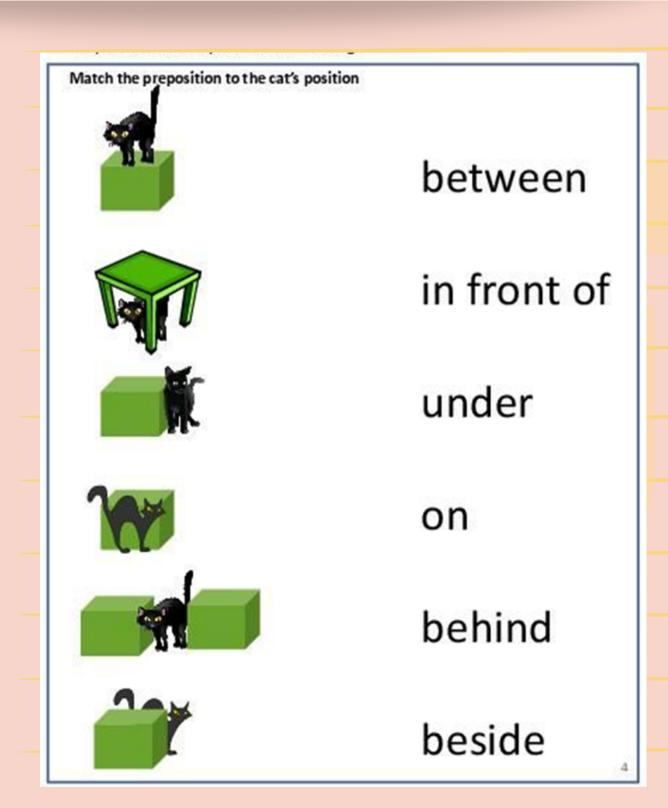


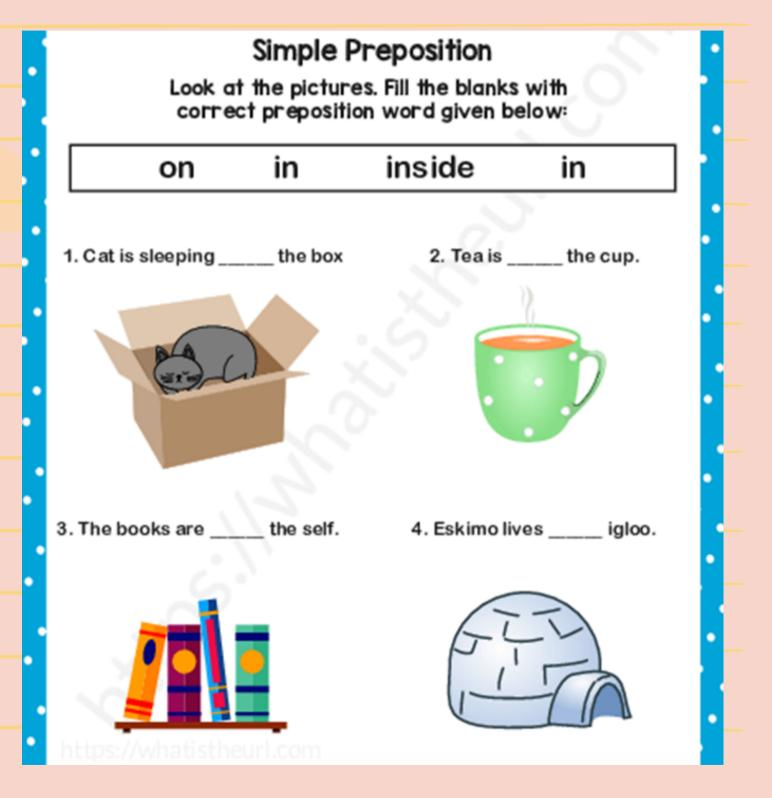




Scan to give Feedback

#### **POST ASSESSMENT**











Check our website

for more: www.dheerya.org

Help us improve

**EDUkala** 

Share your experience



Scan to give Feedback









